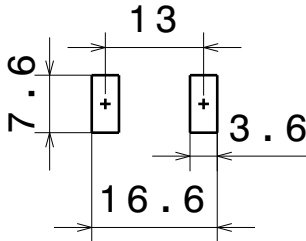


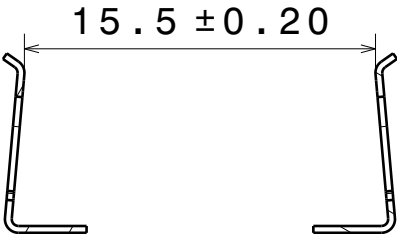
C11914_TINA2-W-XP

L20168_TINA-SC2-HLD-WHT

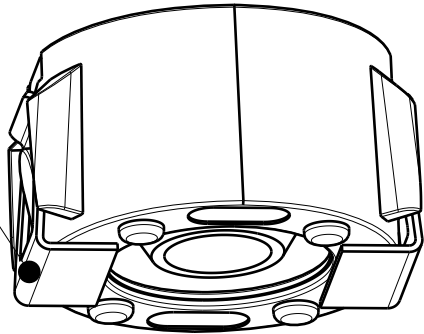
Recommended PAD design



Clip reference distance after soldering



C18696_SOLDER-CLIP-2
Bottom of solder clip underneath holder
Opening of solder clip facing holder



LP20192_TINA-SC2-W-WHT

COMPONENTS

| INDEX | PART | TYPE | COUNT | MATERIAL | COLOR / COATING |
|-------|-------------------------|--------|-------|----------|-----------------|
| 1 | C11914_TINA2-W-XP | LENS | 1 | PMMA | CLEAR |
| 2 | L20168_TINA-SC2-HLD-WHT | HOLDER | 1 | PC | WHITE |

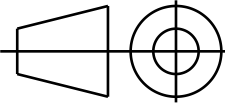
MECHANICAL DRAWING

PRODUCT

TINA-SC2-W

Plastic moulding general tolerances according to DIN 16901-130 and applies if not otherwise shown in the drawing. Silicone moulding general tolerances according to ISO 3302-1 Class M3 and applies if not otherwise shown in the drawing.

FIRST ANGLE PROJECTION:



SCALE 3:1

WEIGHT -

A3 SHEET 1/1

LEDiL

This drawing is the property of LEDiL Oy. It may not be copied or otherwise distributed without prior written permission from LEDiL Oy.