

PRODUCT FAMILY DATASHEET SPORT-IP-24

SPORT

Optics especially designed for optimal lighting conditions for both players and spectators that meet the standards and requirements of different sports.

SPORT optics ensure optimal lighting conditions for both players and spectators that meet the standards and requirements of different sports. Beams are designed for symmetrical and asymmetrical low glare sports floodlights. Optimized for HP 3535 and compatible with up to 5050 size flat LED packages.

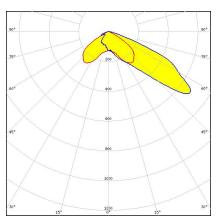
SPORT-IP-24

173 x 71.4 mm ingress protected 3X8 arrays with a silicone gasket for flat 5050 size LED packages



PRODUCTS:

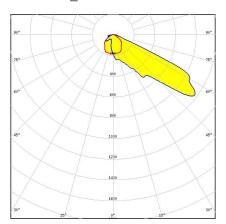
CS19001_SPORT-IP-24-FT6W-HT



Dimensions: 173.0 mm x 71.4 mm Height: 10.90 mm

Wide forward throw beam with optimized cut-off for high masts. Variant from High Temperature PMMA.

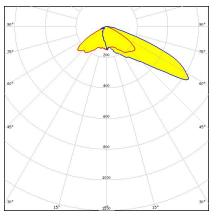
CS18999_SPORT-IP-24-FT6-HT



Dimensions: 173.0 mm x 71.4 mm Height: 10.80 mm

Narrow forward throw beam with optimized cut-off for high masts. Variant from High Temperature PMMA.

CS18971_SPORT-IP-24-FT6W



Dimensions: 173.0 mm x 71.4 mm Height: 10.90 mm

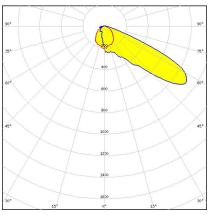
Wide forward throw beam with optimized cut-off for high masts



PRODUCT FAMILY DATASHEET SPORT-IP-24

PRODUCTS:

CS18942_SPORT-IP-24-FT6



Dimensions: 173.0 mm x 71.4 mm

Height: 10.80 mm

Narrow forward throw beam with optimized cut-off for high masts.



PRODUCT FAMILY DATASHEET SPORT-IP-24

GENERAL INFORMATION:

NOTE: The typical beam angle will be changed by different color, chip size and chip position tolerance. The typical total beam angle is the full angle measured where the luminous intensity is half of the peak value.

MATERIALS:

As part of our continuous research and improvement processes, and to ensure the best possible quality and availability of our products, LEDiL reserves the right to change material grades without notice.

PRODUCT DATA USER AGREEMENT AND DISCLAIMER:

The measured data in the provided downloadable LEDiL Product Datasheets and Mechanical 2D-Drawings is rounded and provided as reference for planning. LEDiL Oy's optical specifications have been verified by conducting performance testing of the products in accordance with the company's quality system. The reported data are averaged results of multiple measurements with typical variation. LEDiL Oy reserves the right to without prior notification make changes and improvements to its products.

LEDiL Oy assumes neither warranty, nor guarantee nor any other liability of any kind for the contents and correctness of the provided data. The provided data has been generated with highest diligence but the provided data may in reality not represent the complete possible variation range of all intrinsic parameters. Therefore, in certain cases a deviation from the provided data could occur.

LEDiL Oy reserves the right to undertake technical changes of its products without further notification which could lead to changes in the provided data. LEDiL Oy assumes no liability of any kind for the possible deviation from any provided data or any other damage resulting from the usage of the provided data.

The user agrees to this disclaimer and user agreement with the download or usage of the provided files.

LEDIL Oy

Joensuunkatu 13 FI-24240 SALO Finland

LEDiL Inc.

228 West Page Street Suite D Sycamore IL 60178 USA

Local sales and technical support

www.ledil.com/ where_to_buy

Shipping locations

Salo, Finland Hong Kong, China

Distribution Partners

www.ledil.com/ where_to_buy