

HELENA-B

~25° medium beam

SPECIFICATION:

Dimensions
Height
ROHS compliant

Ø 72.8 mm 11.1 mm yes ^①



MATERIALS:

ComponentTypeMaterialColourFinishLengthHELENA-BSingle lensPCclear72.8

ORDERING INFORMATION:

Component

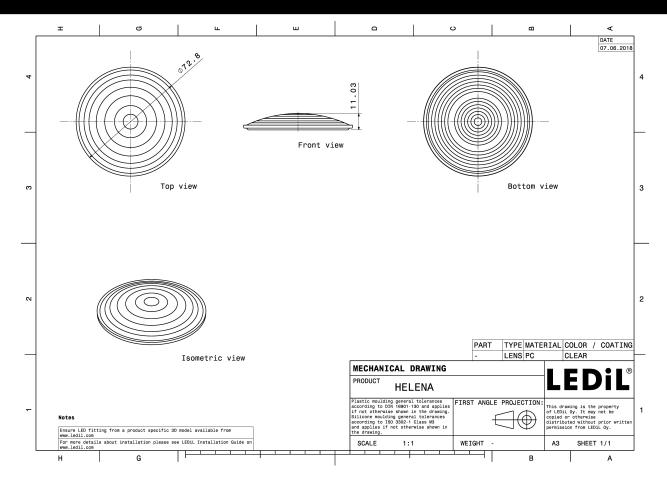
C13254_HELENA-B

» Box size: 476 x 273 x 292 mm

Qty in box	MOQ	MPQ	Box weight (kg)
420	90	15	9.1



PRODUCT DATASHEET C13254_HELENA-B



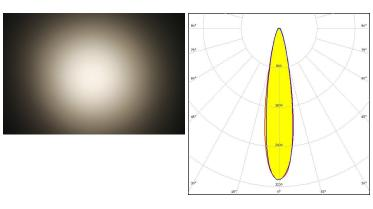
See also our general installation guide: www.ledil.com/installation_guide



OPTICAL RESULTS (MEASURED):

CREE \$

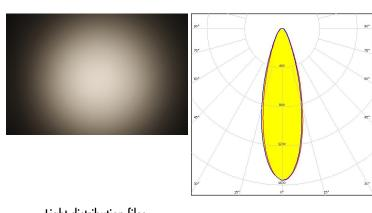
LED CXA/B 15xx
FWHM / FWTM 21.0° / 43.0°
Efficiency 74 %
Peak intensity 3.1 cd/lm
LEDs/each optic 1
Light colour/type White
Required components:



Light distribution files

CREE \$

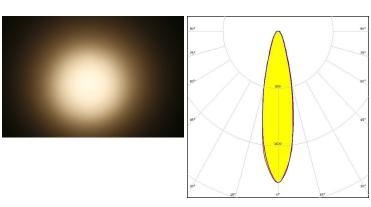
LED CXA/B 25xx
FWHM / FWTM 31.0° / 64.0°
Efficiency 75 %
Peak intensity 1.6 cd/lm
LEDs/each optic 1
Light colour/type White
Required components:



Light distribution files

MILEDS

LED LUXEON K12
FWHM / FWTM 24.0° / 53.0°
Efficiency 74 %
Peak intensity 2.1 cd/lm
LEDs/each optic 1
Light colour/type White
Required components:



Light distribution files

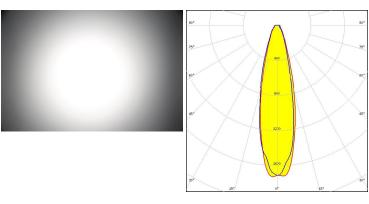


OPTICAL RESULTS (MEASURED):



LED LUXEON K16

FWHM / FWTM 27.0°
Efficiency 74 %
Peak intensity 1.7 cd/lm
LEDs/each optic 1
Light colour/type White
Required components:

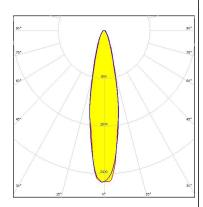


Light distribution files

UMILEDS

LED LUXEON K8
FWHM / FWTM 23.0° / 49.0°
Efficiency 75 %
Peak intensity 2.6 cd/lm
LEDs/each optic 1

Light colour/type White Required components:



Light distribution files



PRODUCT DATASHEET C13254_HELENA-B

GENERAL INFORMATION:

NOTE: The typical beam angle will be changed by different color, chip size and chip position tolerance. The typical total beam angle is the full angle measured where the luminous intensity is half of the peak value.

Due to use of high power COB's with this product, special attention to proper thermal design is highly recommended. LEDiL has no liability for direct, indirect or consecutive damages arising from the LEDiL products being used outside of the recommended temperature range.

MATERIALS:

As part of our continuous research and improvement processes, and to ensure the best possible quality and availability of our products, LEDiL reserves the right to change material grades without notice.

PRODUCT DATA USER AGREEMENT AND DISCLAIMER:

The measured data in the provided downloadable LEDiL Product Datasheets and Mechanical 2D-Drawings is rounded and provided as reference for planning. LEDiL Oy's optical specifications have been verified by conducting performance testing of the products in accordance with the company's quality system. The reported data are averaged results of multiple measurements with typical variation. LEDiL Oy reserves the right to without prior notification make changes and improvements to its products.

LEDiL Oy assumes neither warranty, nor guarantee nor any other liability of any kind for the contents and correctness of the provided data. The provided data has been generated with highest diligence but the provided data may in reality not represent the complete possible variation range of all intrinsic parameters. Therefore, in certain cases a deviation from the provided data could occur.

LEDiL Oy reserves the right to undertake technical changes of its products without further notification which could lead to changes in the provided data. LEDiL Oy assumes no liability of any kind for the possible deviation from any provided data or any other damage resulting from the usage of the provided data.

The user agrees to this disclaimer and user agreement with the download or usage of the provided files.

LEDIL Oy

Joensuunkatu 13 FI-24240 SALO Finland

LEDiL Inc.

228 West Page Street Suite D Sycamore IL 60178 USA

Ledil Optics Technology (Shenzhen) Co., Ltd.

405 , Block B Casic Motor Building Shenzhen 518057 P.R.CHINA

Local sales and technical support

www.ledil.com/ where_to_buy

Shipping locations

Poznan, Poland Hong Kong, China

Distribution Partners

www.ledil.com/ where_to_buy